



Roll Ironer

14 inch diameter 78, 85, 100 inch width



processing linens and other flat goods. High efficiency, fewer parts, and low maintenance lead to increased savings over the life of the machine. The ironing cylinder is chrome plated for increased durability - no wax required. The energy efficient drive system allows for incredibly flexible operation, precise speed control, and protection for the motor. The soft start technology greatly reduces stress on critical components, contributing to a

The IP Series of ironers

provides unmatched results for

Features at a Glance:

- Easy to use controls
- Nomex padding and belts
- Built in exhaust
- Heavy duty frame
- Fully enclosed for heat retention
- Goods return to the operator
- Many safety features:
 - Circuit protection Interlocked panels Emergency stops Finger safety



Specifications

Model	Metric	US	IP-1478		IP-1485		IP-14100		9,
Number of Rools	#		1		1		1		М
Roll Diameter	mm	inch	355.6	14	355.6	14	355.6	14	
Working Width	mm m/min	inch ft/min	2000 1.8-11	78 6-36	2159 1.8-11	85 6-36	2540 1.8-11	100 6-36	L
Speed Range	TTI/TTIIT1	IU/IIIIII	1.0-11	0-30	1.0-11	0-30	1.0-11	0-30	! `
DIMENSIONS									
A - Width	mm	inch	2500	98.5	2680	105.5	3061	120.5	1
B - Depth	mm	inch	715	28.2	715	28.2	715	28.2	ı
C - Height	mm	inch	1744	68.7	1744	68.7	1744	68.7	ı
Canopy Height	mm	inch	434	17	434	17	434	17	– 1
EXHAUST SYSTEM									
Air Flow	cmm	cfm	30.6	1080	30.6	1080	30.6	1080	1
Exhaust Duct	mm	inch	203.2	8	203.2	8	203.2	8	L
MOTORS									'
Drive Motor	kW	HP	0.37	0.5	0.37	0.5	0.37	0.5	
Blower Motor	kW	HP	0.37	0.5	0.37	0.5	0.37	0.5	1
STEAM									
Consumption	BHP		1.8		2		2.3		4
Pressure	bar	psi	6.3-8.8	90-125	6.3-8.8	90-125	6.3-8.8	90-125	ı
Inlet Size	mm	inch	19.1	0.75	19.1	0.75	19.1	0.75	ı
Outlet Size	mm	inch	12.7	0.5	12.7	0.5	12.7	0.5	
GAS									(
Heat Input	BTU		150,000		160,000		190,000		L
Gas Inlet Size	mm	inch	12.7	0.5	12.7	0.5	12.7	0.5	1 '
ELECTRIC HEAT									1
Heating Element	kW		36		40		46		
WEIGHT AND SHIPP	ING								
Net Weight	kg	lbs	477	1051	520	1144	600	1320	ı
Shipping Weight	kg	lbs	527	1162	570	1254	650	1430	

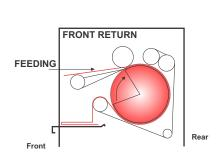
Specifications and design subject to change without notice.

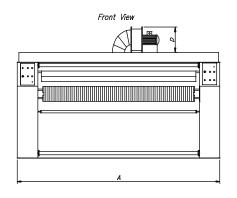
Standard Features

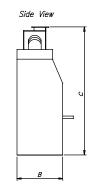
- Steam, gas or electric heating
- Gas heated models for natural or propane gas
- Variable speed drive with soft starting
- Electronic digital temperature control
- ♦ Jog forward/reverse
- Full exhaust canopy with external blower
- Electrical and mechanical safety devices
- Chrome plated ironing cylinder

Optional Features

- ♦ Single phase electrical
- Custom options as required consult factory







B&C Technologies 1250 West 17th Street Panama City, FL Phone: 850-249-2222 Fax: 850-249-2226 web: www.bandctech.com email: sales@bandctech.com